

SQL DOCTOR FOR THE HYBRID CLOUD

SQL DOCTOR FOR THE HYBRID CLOUD

As organizations migrate their databases to the cloud, database administrators need to consistently manage databases on-premise and in the cloud with existing staff and tools. While it is relatively straightforward to provision and manage databases on virtual machines in the cloud, cloud databases (that is, database as a service) require careful planning. Cloud databases are deceptively simple since cloud providers remove much of the complexity of configuring and managing on-premise databases. However, from the perspective of database administrators, is that a good thing or a bad thing?

Typical concerns with migration to the cloud are moving data to the cloud without impacting application performance, determining the best database-specific settings, ensuring that databases are being correctly maintained without access to the full database infrastructure, configuring for high availability and disaster recovery, balancing performance and cost, and managing databases in the cloud and on-premise without learning multiple tools.

There is no need to fear the cloud when managing the performance and availability of cloud and traditional databases with a single tool. By eliminating the steep learning curve associated with new tools for cloud databases, free up time for new organizational needs, adopt databases in the cloud confidently, and avoid making critical errors with new cloud databases.

With IDERA SQL Doctor, tune the health, performance, and security of Microsoft SQL Server for physical, virtual, and cloud environments. SQL Doctor runs on cloud virtual machines with Microsoft Windows. It can access mapped cloud drives. It supports tuning of instances of SQL Server on cloud virtual machines, and the SQL Server cloud databases Amazon Relational Database Service (RDS) for SQL Server and Microsoft Azure SQL Database.



Tune the health, performance, and security of SQL Server with SQL Doctor.

INSTALL ON CLOUD VIRTUAL MACHINES

SQL Doctor supports running on cloud virtual machines with Windows – such as Amazon Elastic Compute Cloud (EC2) and Azure Virtual Machines. Refer also to the product documentation "Product requirements".

- 0	×	
	2020	
SQL Doctor Installation Version 3.7.0.75		
recommendations for improving performance. Furthermore SQL Doctor targets some of the most common areas of S server performance problems, such as queries, server configuration, security, database objects, memory and mu more! This easy-to-use tool is perfect for quality assurance database administrators, analysts, developers and individ	QL ch e, uals	
WARNING: This program is protected by copyright law an international treaties.	d	
Back Next Cano	el	Install SQL Doctor to meet the unique needs of any SQL Server environment.
	SQL Doctor analyzes your SQL server instance and proving recommendations for improving performance. Furthemore SQL Doctor targets some of the most common areas of S0 server performance problems, such as queries, server configuration, security, database objects, memory and mu more! This easy-to-use tool is perfect for quality assurance database administrators, analysts, developers and individu who are tasked with maintaining and improving SQL server performance. WARNING: This program is protected by copyright law an international treaties.	SQL Doctor analyzes your SQL server instance and provides recommendations for improving performance. Furthermore, SQL Doctor targets some of the most common areas of SQL server performance problems, such as queries, server configuration, security, database objects, memory and much more! This easy-to-use tool is perfect for quality assurance, database administrators, analysts, developers and individuals who are tasked with maintaining and improving SQL server performance. WARNING: This program is protected by copyright law and international treaties.

ACCESS MAPPED CLOUD DRIVES

SQL Doctor can access cloud storage that third-party software map as network drives or removable drives on Windows. Examples of such third-party software include <u>CloudBerry Drive</u> and <u>Mountain Duck</u> for Amazon Simple Storage Service (S3) and Azure Blob Storage.

TUNE SQL SERVER ON CLOUD VIRTUAL MACHINES

SQL Doctor supports tuning instances of SQL Server running on cloud virtual machines – such as Amazon EC2 and Azure Virtual Machines. Refer also to the product documentation "Product requirements".

TUNE SQL SERVER CLOUD DATABASES

SQL Doctor supports tuning of the SQL Server cloud databases Azure SQL Database and Amazon RDS for SQL Server. For Amazon RDS for SQL Server, SQL Doctor supports the following regions:

REGION NAME	REGION
Asia Pacific (Mumbai)	ap-south-1
Asia Pacific (Osaka-Local)	ap-northeast-3
Asia Pacific (Seoul)	ap-northeast-2
Asia Pacific (Singapore)	ap-southeast-1
Asia Pacific (Sydney)	ap-southeast-2
Asia Pacific (Tokyo)	ap-northeast-1
Canada (Central)	ca-central-1
China (Beijing)	cn-north-1
China (Ningxia)	cn-northwest-1
EU (Frankfurt)	eu-central-1
EU (Ireland)	eu-west-1
EU (London)	eu-west-2
EU (Paris)	eu-west-3
GovCloud (US)	us-govcloud-west-1
South America (Sao Paulo)	sa-east-1
US East (N. Virginia)	us-east-1
US East (Ohio)	us-east-2
US West (N. California)	us-west-1
US West (Oregon)	us-west-2

Refer also to the product documentation "<u>Product requirements</u>", and the AWS documentation "<u>Regions and Availability Zones</u>" and "<u>AWS GovCloud (US) Endpoints</u>".

Add Cloud Databases

When adding an instance of SQL Server, choose a cloud provider for the monitored instances of SQL Server that are hosted on the cloud with Amazon RDS for SQL Server and Microsoft Azure SQL Database.

To add an instance of SQL Server to SQL Doctor:

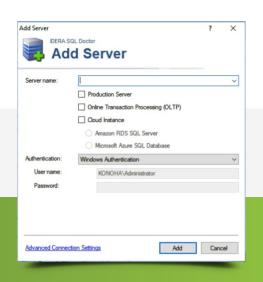
- 1. On the main top toolbar, select the "Add Server" button.
- In the "Add Server" window; in the "Server name" text box, select "<Browse for more...>" to select the instance of SQL Server to add.
- 3. In the "Browse for SQL Server" window:

A. Select a local instance of SQL Server or an instance of SQL Server on the network. Or...

- B. In the "Server name" text box, enter the name of the instance of SQL Server.
- 4. If the instance is a production server, select the "Production Server" checkbox.
- 5. If the instance has online transaction processing (OLTP) enabled, select the "Online Transaction Processing (OLTP)" checkbox.
- 6. If the instance of SQL Server is a cloud database:
 - A. Select the "Cloud Instance" checkbox.
 - B. Select which service the instance is hosted on, either Amazon RDS for SQL Server or Microsoft Azure SQL Database.
- 7. Choose the type of authentication that the instance of SQL Server requires.
- 8. Specify the appropriate Windows user account or the SQL Server authentication credentials with the required system administrator level permissions.
- 9. Select the "Advanced Connection Settings" button to configure how to collect performance counters from the instance of SQL Server.
- 10. Select the "Add" button.

When analyzing a cloud instance hosted by Amazon RDS for SQL Server, an Access Key and a Secret Key are required. The Access Key and the Secret Key are needed to access Amazon application performance interfaces (APIs) to obtain various platform-specific information including operating system metrics via the REST protocol. The Access Key and Secret Key are generated and managed using the Amazon AWS console by the Amazon account administrator.

Refer to the product documentation "Configure your deployment", specifically "Add a server to analyze".



Add an instance of SQL Server for Amazon RDS for SQL Server and Microsoft Azure SQL Database

Select Analysis Options for Cloud Databases

Configure the basic settings for the selected instance of SQL Server with different settings for each registered instance of SQL Server in the "General Settings" tab of the "Server Settings" window.

To access the "General Settings" tab of the "Server Settings" window, select from the main top menu "Edit \rightarrow General Settings".

When performing an analysis, SQL Doctor takes into account whether the instance is a production server, it has online transaction processing (OLTP) enabled, or it is a cloud instance. For a cloud instance, select Amazon RDS SQL Server or Microsoft Azure SQL Database.

Refer to the product documentation "Configure your deployment", specifically "Change general settings".

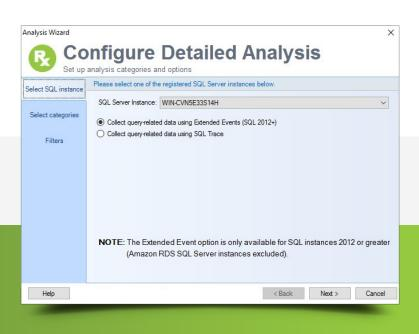
Analyze Cloud Databases

SQL Query Collection Methods

When analyzing a target instance of SQL Server, for the collection of data related to SQL queries:

- For Amazon RDS for SQL Server, the collection method is limited to SQL Trace.
- For Microsoft Azure SQL Database, the collection method is Extended Events by default with SQL Trace as an alternative option.

Select the collection method on the "Select SQL instance" tab of the "Analysis Wizard" window by selecting the "Analyze Server" button from the main top toolbar. Refer to the product documentation "Analyze your instance of SQL Server"

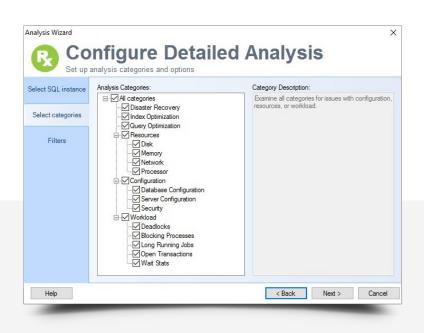


Collect data related to SQL queries using Extended Events or SQL Trace.

Cloud-specific Recommendations

Access enhanced and new expert recommendations that are unique to the SQL Server cloud databases Azure SQL Database and Amazon RDS for SQL Server.

Altogether, SQL Doctor includes 19 recommendations for Azure SQL Database, 59 for Amazon RDS SQL Server, and 92 for both platforms.



Select from analysis categories and options with SQL Doctor.

The added new recommendations that are specific to the SQL Server cloud databases are:

For Azure SQL Database:

- 1. Query Store defaults changed
- 2. Database is at 90% of storage capacity
- 3. Database is at 90% of DTU capacity
- 4. Database is at 90% of user sessions
- 5. Database is at 90% of worker threads
- 6. Configure geo-replication for HA/DR
- 7. Geo-replicated secondary is in SUSPENDED mode
- 8. Geo-replicated secondary is more than 300 seconds behind
- 9. Database service tier has been reduced
- 10. Review your Azure SQL Database for public network access
- 11. Access from all Azure IPs has been enabled on your Azure SQL Database

For Amazon RDS for SQL Server:

- 1. RDS instance is at 90% of CPU utilization
- 2. RDS instance disk latencies are too high
- 3. RDS instance has less than 10% storage free
- 4. RDS instance size has changed
- 5. RDS instance does not have automatic backups configured
- 6. RDS instance has public access enabled
- 7. RDS instance is not enabled for Multi-Availability Zone failover
- 8. RDS instance has an access rule that allows access from any IP address

For both Azure SQL Database and Amazon RDS for SQL Server

1. Instance uses Enterprise Edition, but database uses no Enterprise Edition features

Refer to the product documentation "Select performance categories".

DERA	SQL Doctor		_ □
V Iome Commu	unity	License Info	dd Licenses
e Edit Tools Help			
dd Server 📓 Remove Se	erver 🛛 🍓 Analyze Server 🛛 🔚 Diagnose Queries		P Schedule anal
Dashboard	Secommendations for	US-WEST-2.RDS.AMAZONAWS.COM,1433	3/22/2017 3:18
All Analyses	🖓 🗸 🖨 Block 🕋 Copy 🙈 Email 💩 Export	🕼 Show me the problem 🛛 🎧 Optimize Script 🌒 Undo Script	
	Y Finding		Priority
🖻 🦘 Mar 22 –	The SQL Server instance is experi		
	The RDS instance is enabled for p		
⊕⊸⊖ Da		lue ON for database AdventureWorks2014	
🕀 🥥 Lo	One of the security groups attache	ed to the RDS instance allows access from any IP address	
i⊞…í́µ Re i⊞…í́́µ Pri	V Index [PK_log_back_05E4F2F0	D418C0875] on [rdsadmin].[dbo].[log_backup_manifest] with a partition size of 6.8 MB is 98.3% fra	
	V Index [lifecycle_backup_round_in	dex] on table [rdsadmin].[dbo].[log_backup_manifest] is experiencing high levels of page latch cont	
Sessions	V Index [lifecycle_backup_round_in	dex] on table [rdsadmin].[dbo].[log_backup_manifest] is experiencing excessive Row lock contention	
⊗ Waits ⊱ Query Plan Sta	V Index [AK_Address_rowguid] on [/	AdventureWorks2014].[Person].[Address] is disabled	
SERVER 1	Guest user has permission to acce	ess database rdsadmin	
 SERVER_5 If the instance contains n Why is this a problem? When an instance is enail it more exposed. Recommendation: Since RDS is in the cloud, it access and protect the RDS Learn more about: 	Why is this a problem? • When an instance is enabled for public acc it more exposed. Recommendation: Since RDS is in the cloud, it can be accessed access and protect the RDS instance from intr		
>	SDR-S11 RDS Instance has public access ena	ibled	

SUMMARY

With SQL Doctor, tune the health, performance, and security of SQL Server for physical, virtual, and cloud environments. Instantly locate problems in real time, run analyses on an as-needed basis, schedule analyses, view prioritized rankings of issues, view expert recommendations, generate executable scripts to fix issues, view trends from the history of analysis recommendations, diagnose SQL queries, explore SQL query plan statistics, and much more. Install and deploy SQL Doctor to meet the unique needs of any SQL Server environment.

Tune the health, performance, and security of SQL Server with SQL Doctor.

Start for FREE

 $\mathbf{R} \Delta$

Home Community	License Info	Add Licenses
File Edit Tools Help		
🕽 Add Server 📓 Remove Server 🛛 🍓 Analyze Ser	ver 📓 Diagnose Queries	😰 <u>Schedule analy</u>
 Dashboard SERVER 1 Al Analyses Tuesday Tuesday Tuesday Tuesday Tuesday Tuesday Databases Databases Prioritized Recommendation Sessions Wats Server Plan Stats SERVER 2 SERVER 4 SERVER 6 	Overview for SERVER_1 Microsoft SQL Server 12.0.4232.0 Enterprise Edition (64-bit) on Windows NT x64 1 SQL Doctor Analysis (0 warnings) Most Recent Analysis Last analysis performed on <u>3/21/2017</u> . Current Threshold: <u>n/a</u> Recommendations Last analysis produced <u>190</u> recommendations. Current Threshold: <u>n/a</u> Priority LastAnalysis did produce <u>n/a</u> priority recommendations Performance Metrics (0 warnings) CPU Usage Current CPU usage: 57 %. Current threshold: <u>n/a</u> Memory Available Current memory available: 2131 MB. Current threshold: <u>n/a</u> Blocking Processes Current blocking processes: 0. Current threshold: <u>n/a</u> Metwork Retransmits Current network retransmits: 0 %. Current threshold: <u>n/a</u> Network Retransmits Current network retransmits: 0 %. Current threshold: <u>n/a</u> Disaster Recovery (1 warnings) Metwork Full Backups <u>28</u> databases have not had a full backup in <u>n/a</u> Cuick Findings more Finding The SQL Server user right "Lock Pages in Memory" is not being used Single use Ad-hoc plans are using 22 MB of procedure cache Disallow results from tiggers is OFF The Common Language Runtime (CLR) option is enabled Authentication set to Mixed Mode SQL Server user is not being used.	40) Refresh 3/22/2017 3:04 P Processes fresh New Window sold Name Idle Idle ReportingServicesServicesServices SQLDoctor System amss csrss wininit csrss#1 services lsass winlogon svchost svchost#2 3/22/2017 3:04 F